# **drawing**board

LESSONS IN RESIDENTIAL DESIGN

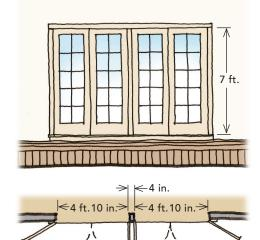
# Designing doors for large openings

s more people enjoy outdoor living at home, the openings between outdoor and indoor spaces have grown larger. Whether these openings are in a breezeway, a living space, or a garage, they require oversize doors that keep out the weather. Although designing them can be a challenge, large doors offer a chance to reinforce a house's architectural style and have some fun.

In a living space, the common solution is to gang together standard-size French doors or sliding patio doors, or use a folding-wall system. Unfortunately, French doors and folding-wall systems create an overly repetitive pattern. Also, when French doors are open, you're left with jambs obstructing the opening, and the fixed panel of a sliding door means you can take advantage of only half the opening. The cost of folding-wall systems and their modern style aren't right for every project either.

Oversize doors can be a better, less busy, and more functional solution. Whether it's a sliding, swinging, or overhead door, a custom door generously invites the outdoors in and the inside out. Composed with architectural context in mind and with attention to proportion, even a garage door can enhance the elevation.

Katie Hutchison is an architect in Salem, Mass. Her Web site is www.katiehutchison.com. Drawings by the author.



#### **Common solution**

The 10-ft. by 7-ft. opening requires two pairs of French doors or sliders, a busy look when the doors are closed. When they're open, a central mullion clogs the entrance.

#### **Better solution**

An oversize door on a track creates a large, uncluttered open space, easing movement from indoors to out and providing an unobstructed view.

## BARN-STYLE SLIDING DOORS

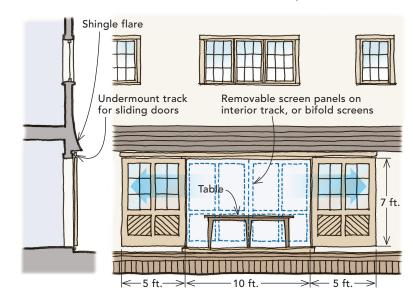
Generally, the sliding doors that you find in a house are either the double-track variety (closet doors or patio doors) or pocket doors that provide access to tight quarters, such as a powder room.

In this example (bottom drawing), the operation, scale, and appearance of the oversize sliders are inspired by barn doors. Hanging from a single track, the sliding doors serve a three-season dining area bordering a deck. When fully open, the doors create an expansive opening where the inside borrows from the outside and vice versa.

The advantage of sliding doors is that they open unobtrusively without disrupting furniture arrangements on either side of the opening. Integrating the track into the building with a shingle flare adds depth and interest to the elevation and provides a sheltering visor for the door opening.

Below table height, the diagonal, V-groove, tongue-and-groove boards in a rail-and-stile frame are reminiscent of barn doors. Lites, which take their proportion and three-row pattern from the casement windows above, allow outdoor views.

An interior set of removable sliding screen panels that echo the rail-and-stile layout of the



exterior doors can keep bugs at bay. If interior space doesn't allow for slider-screen storage on either side of the opening, bifold interior screens or a pair of roll screens can be used in their place. Because they're hung from a track, these doors are difficult to weatherseal, so they're not ideal for year-round living space. You might want to install interior storm panels during winter.

drawing board

CONTINUED

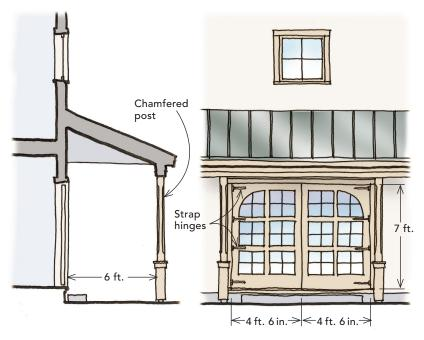
## OUT-SWINGING CARRIAGE-HOUSE STYLE DOORS

A covered patio provides shade and shelter beneath the roof, but it reduces the amount of daylight entering the interior living space. These oversize doors with hefty wood rails and stiles are designed with multiple glass lites to admit more natural light to compensate for the shading roof.

If more predictably designed, the 9-ft. by 7-ft. opening would require three French or folding doors, creating a cluttered effect that would cramp the opening. Instead, when these oversize swinging doors are thrown open, the large, unfettered opening allows the inside and outside to blur seamlessly.

Because these doors swing rather than slide, they're easier to keep weathertight and are a good choice for year-round living space.

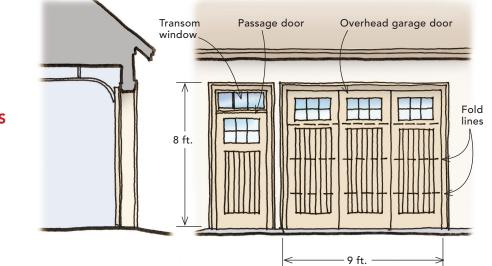
The curved lites atop the doors recall a similar design in old carriage doors and relate to the fine detail of the chamfer on the posts. The curves also soften the elevation and add a bit of whimsy.



Strap hinges provide an authentic touch and an appealing accent. The doors' four-lite pattern echoes that of the upper-level square awning window.

These doors can be paired with in-swing screen doors of a comparable style. If interior space is limited, they can be outfitted with bifold interior screens or a pair of roll screens.

CONTINUED



#### SECTIONAL OVERHEAD DOORS

**drawing**board

Garage doors are oversize by necessity. We typically think of them opening at the push of a button and, thanks to their sectional design, storing neatly overhead. All too frequently in the early years of suburban development, that convenience came with an aesthetic cost: monotonous expanses of endlessly repeated small panels. With attention to proportion and a nod

toward oversize doors of the past, the overall scale of garage doors can be mitigated. In this example, the garage-door width is divided into three 3-ft.-wide sections to reduce the scale of the 9-ft.-wide by 8-ft.-tall overhead door. The vertical V-groove, tongue-and-groove boards suggest a carriagehouse door that slides around an interior corner or folds accordionstyle to store at the side of the opening.

The adjacent single-leaf passage door complements the garagedoor design. Because the passage door is only 6 ft. 8 in. tall, a transom window ties it to the height of the overhead doors. The proportion of the lites and their pattern reflect the proportion and three-lite-wide configuration found in both the passage and overhead doors.